Alkaline Cements and Concretes, KIEV Ukraine, 1994

page -1-

**Properties of Geopolymer Cements** 

Geopolymer Institute	Geopolymer Institute
1994	02100 SAINT-QUENTIN - France
${\mathbb O}$ ALL RIGTHS RESERVED	www.geopolymer.org
	tional Conference on Alladine Comente and Constants Scientific Research

published in Proceedings First International Conference on Alkaline Cements and Concretes, Scientific Research Institute on Binders and Materials, Kiev State Technical University, Kiev, Ukraine, 1994, pp. 131-149.

## **PROPERTIES OF GEOPOLYMER CEMENTS**

Joseph Davidovits Geopolymer Institute, 02100 Saint-Quentin, France

## ABSTRACT

Geopolymer cement, high-alkali (K-Ca)-Poly(sialate-siloxo) cement, results from an inorganic polycondensation reaction, a so-called geopolymerisation yielding three dimensional zeolitic frameworks. High-tech Geopolymer K-Poly(sialate-siloxo) binders, whether used pure, with fillers or reinforced, are already finding applications in all fields of industry. These applications are to be found in the automobile and aeronautic industries, non-ferrous foundries and metallurgy, civil engineering, plastics industries, etc. Geopolymer cement hardens rapidly at room temperature and provides compressive strengths in the range of 20 MPa, after only 4 hours at 20°C, when tested in accordance with the standards applied to hydraulic binder mortars. The final 28-day compression strength is in the range of 70-100 MPa. The behaviour of geopolymeric cements is similar to that of zeolites and feldspathoids; they immobilize hazardous materials within the geopolymeric matrix, and act as a binder to convert semi-solid wastes into adhesive solids. Their unique properties which include high early strength, low shrinkage, freeze-thaw resistance, sulphate resistance and corrosion resistance, make them ideal for long term containment in surface disposal facilities. These high-alkali cements do not generate any Alkali-Aggregate-Reaction. Preliminary study involving <sup>27</sup>A1 and <sup>29</sup>Si MASNMR spectroscopy and the proposed structural model, reveal that geopolymeric cements are the synthetic analogues of natural tecto-alumino-silicates.

# **INTRODUCTION**

In the aftermath of various catastrophic fires in France in 1970/73, it seemed useful to carry out research into new heat-resistant materials in the form of non-flammable and non-combustible «plastic materials». The geopolymers are the result of this research. My work and the developments carried out in the laboratories of our private research company since 1972, are on the creation of materials designed initially for state-of-the-art technology, and now for the whole industry, with spin-off in other fields such as the arts and archaeometry [1-2].

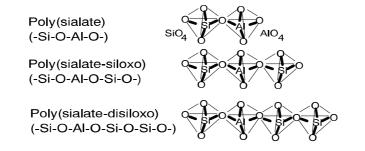
In 1978, looking for inorganic-polymer technologies, I was struck by the similar hydrothermal conditions which were controlling the synthesis of organic phenolic plastics on one hand, and of mineral feldspathoids and zeolites on the other hand. Both syntheses require high pH values, concentrated alkali, atmospheric pressure, and thermoset at temperatures below 150°C. However, zeolites were synthesized exclusively for use in the catalysis of organic compounds [3][4]. Since 1983, in USA, I had been involved in the development of new cementitious concepts involving geopolymeric chemistry. In recent years, new alkali activated inorganic cementitious compositions were commercially introduced into the US market by the American cement manufacturer Lone Star Industries, Inc. - under the brand name Pyrament® blended cements - which resulted from the development carried out on inorganic alumino-silicate polymers or Geopolymers [5,6]. It was only in 1986 that I became aware of the research carried out by Glukhovski & al. on the alkali-activation of granulated slag and on alkaline-soil cements[7]. A preliminary study undertaken in 1985 by the US Corps of Engineers, Vicksburg, described the potential applications of alkali-activated alumino-silicate cements [geopolymeric cements] in military operations [8]. The study based on tests carried out with geopolymeric concretes and data published in the East European literature [9,10] on alkali-activated blastfurnace slags, stressed the unique characteristics of geopolymer cements and alkaline soil-cements in terms of high early strength, high ultimate strength and adaptability in formulation and placement.

Apart from Applied Archaeological Sciences (research carried out at Barry University, Miami, Florida, in 1983-1990), the aim of our R. & D. long term program was not academic [11]. This explains why little scientific literature is available on the subject of geopolymers. The majority of references disclosing this application of mineralogy belongs to the patent-literature. This new generation of materials, whether used pure, with fillers or reinforced, is applied in all fields of industry. These applications are to be found in the automobile and aerospace industries, non-ferrous foundries and metallurgy, civil engineering, plastics industries, etc.

For the chemical designation of geopolymers based on silico-aluminates, poly(sialate) was suggested. Sialate is an abbreviation for silicon-oxo-aluminate. The sialate network consists of  $SiO_4$  and  $AlO_4$  tetrahedra linked alternately by sharing all the oxygens. Positive ions (Na<sup>+</sup>, K<sup>+</sup>, Li<sup>+</sup>, Ca<sup>++</sup>, Ba<sup>++</sup>, NH<sub>4</sub><sup>+</sup>, H<sub>3</sub>O<sup>+</sup>) must be present in the framework cavities to balance the negative charge of Al<sup>3+</sup> in IV-fold coordination. Poly(sialates) have this empirical formula:

$$M_n\{-(SiO_2)_z-AlO_2\}_n, wH_2O$$

wherein M is a cation such as potassium, sodium or calcium, and «n» is a degree of polycondensation; «z» is 1, 2, 3 [12]. Poly(sialates) are chain and ring polymers with Si<sup>4+</sup> and Al<sup>3+</sup> in IV-fold coordination with oxygen and range from amorphous to semi-crystalline. Some related frameworks are displayed in Fig.1. The amorphous to semi-crystalline three dimensional silico-aluminate structures were christened «geopolymers» of the types:



Crystalline Poly(sialate) M<sub>n</sub>-(-Si-O-Al-O-)<sub>n</sub> and Poly(sialate-siloxo) M<sub>n</sub>-(Si-O-Al-O-Si-O-)<sub>n</sub>

Alkaline Cements and Concretes, KIEV Ukraine, 1994

page -3-

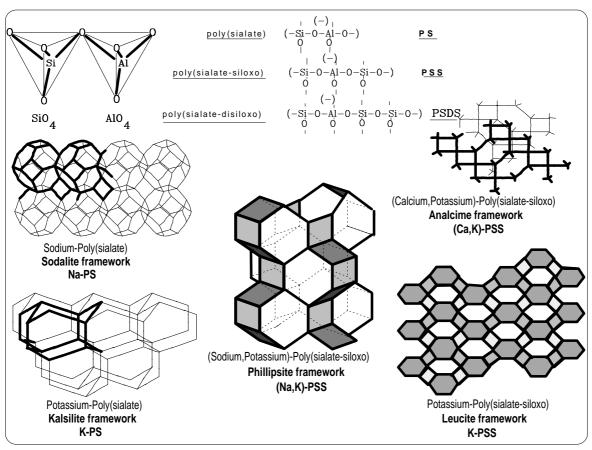


Fig. 1: Computer molecular graphics of polymeric M<sub>n</sub>-(-Si-O-Al-O-)<sub>n</sub> poly(sialate) and M<sub>n</sub>-(-Si-O-Al-O-Si-O-)<sub>n</sub> poly(sialate-siloxo), and related frameworks.

result from hydrothermal setting conditions. Yet geopolymer binders generally do not implement these hydrothermal conditions. Geopolymeric compounds involved in materials developed for industrial applications are non-crystalline (amorphous or glassy structure).

In the non-crystalline state, diffraction of X-rays results in a broad diffuse halo rather than sharp diffraction peaks. Several geopolymeric materials of practical interest like Geopolymer cements are non crystalline. There structure cannot be investigated from X-ray diffractograms alone. Nuclear Magnetic Resonance (MAS-NMR) spectroscopy provides some insight into the molecular framework [13].

# AMORPHOUS POLY(SIALATE-SILOXO) (-Si-O-Al-O-Si-O-) BINDERS.

One hardening mechanism among others involves the chemical reaction of geopolymeric precursors such as alumino-silicate oxides (Al<sup>3+</sup> in IV-fold coordination) with alkali polysilicates yielding polymeric Si-O-Al bonds. In order to emphasise the IV fold coordination of Al we usually write  $(Si_2O_5, Al_2O_2)_n$  for these particular alumino-silicate oxides instead of  $(2SiO_2, Al_2O_3)$ .

The fabrication of  $(Si_2O_5, Al_2O_2)_n$  is carried out (a) by calcining alumino-silicate hydroxides  $(Si_2O_4, Al_2(OH)_4)$ , or (b) by condensation of SiO and  $Al_2O$  vapors [14]:

(a) 
$$2(\text{Si}_2\text{O}_5,\text{Al}_2(\text{OH})_4) \Rightarrow 2(\text{Si}_2\text{O}_5,\text{Al}_2\text{O}_2)\text{n} + 4\text{H}_2\text{O}$$
  
(b)  $4\text{SiO}(\text{vapor}) + 2\text{Al}_2\text{O}(\text{vapor}) + 4\text{O}_2 \Rightarrow (\text{Si}_2\text{O}_5,\text{Al}_2\text{O}_2)_{\text{n}}$ 

with also production of:  $2SiO + O_2 \Rightarrow 2SiO_2$  (Condensed Silica Fume)  $Al_2O + O_2 \Rightarrow Al_2O_3$  (Corundum)

Geopolymerisation is exothermic and can be schematised as follows. It may be considered as the result of the polycondensation of still hypothetical monomers, the orthosialate ions:

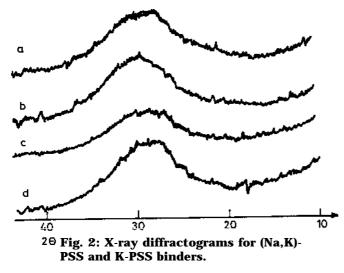
$$\begin{array}{c} n(\mathrm{Si}_{2}\mathrm{O}_{5},\mathrm{Al}_{2}\mathrm{O}_{2}) + 2n\mathrm{Si}\mathrm{O}_{2} + 4n\mathrm{H}_{2}\mathrm{O} \xrightarrow{\mathrm{NaOH},\mathrm{KOH}} n(\mathrm{OH})_{3} \cdot \mathrm{Si} \cdot \mathrm{O} \cdot \mathrm{Al} \cdot \mathrm{O} \cdot \mathrm{Si} \cdot (\mathrm{OH})_{3} \\ & & & & & \\ & & & & & \\ (\mathrm{OH})_{2} \end{array}$$

$$\begin{array}{c} n(\mathrm{OH})_{3} \cdot \mathrm{Si} \cdot \mathrm{O} \cdot \mathrm{Al} \cdot \mathrm{O} \cdot \mathrm{Si} \cdot (\mathrm{OH})_{3} & \xrightarrow{\mathrm{NaOH},\mathrm{KOH}} (\mathrm{Na},\mathrm{K}) \cdot (-\mathrm{Si} \cdot \mathrm{O} \cdot \mathrm{Al} \cdot \mathrm{O} \cdot \mathrm{Si} \cdot \mathrm{O} \cdot$$

It has been assumed that the syntheses are carried out through oligomers (dimer, trimer) which provide the actual unit structures of the three dimensional macromolecular edifice.

## **X-ray diffraction**

The (Na,K)-PSS and K-PSS which result from the polycondensation of various alkali-aluminosilicates present in Geopolymite® binders, are actually X-ray amorphous materials which are difficult to characterise. The X-ray diffraction patterns suggest however that (Na,K)-PSS, (Ca,K)-PSS and K-PSS consist of disordered frameworks of short-range order materials with structures similar to those of feldspatic glasses or crystalline zeolites. X-ray diffractograms for various K-PSS and (Na,K)-PSS samples are displayed in Fig.2. They show that the material has a diffuse halo peak at about  $3.05-3.30A(27-29^{\circ} 2\theta max, Cu K\alpha)$ . Comparison of the values of  $2\theta max$  for



(Na,K)-PSS and K-(PSS) with the values of the  $2\theta$ max diffraction peak for crystalline natural and synthetic framework silico-aluminates shows that (Na,K)-PSS and K-PSS binders are the amorphous equivalent of various tecto-alumino-silicates. The three-dimensional framework assigned to (Na,K)-PSS is Phillipsite and Leucite for the K-PSS geopolymers, respectively. Practical experience suggests that the formation of the Analcime framework necessitates the presence of soluble Ca<sup>++</sup> ions in complement to Na<sup>+</sup> or K<sup>+</sup> ions.

### High-resolution Nuclear Magnetic Resonance, MAS-NMR spectroscopy

Magic-angle spinning MAS-NMR spectroscopy provides useful structural data for silicoaluminate species (zeolites, clays, ceramics, cements, geopolymers). In particular <sup>29</sup>Si and <sup>27</sup>Al MAS-NMR studies represent a very powerful tool [15].

**Properties of Geopolymer Cements** 

### <sup>27</sup>Al MAS-NMR spectroscopy

Earlier investigations [16-18] showed that in aluminate anions, four-coordinated aluminium (with respect to oxygen) resonates at 60-80 ppm, and that in silico-aluminates, four-coordinated aluminium resonates at approximately  $50\pm20$  ppm while six-coordinated aluminium resonates at about  $0\pm10$  ppm from [Al(H<sub>2</sub>O)<sub>6</sub>]<sup>3+</sup> (Tab.1).

Table 1: Al-coordination I	n silico-aluminates and "'Al	cnemical shift:	
Name	Formula	Coordination	Chemical shift (ppm)
K-Feldspar	KAlSi <sub>3</sub> O <sub>8</sub>	4	54
Muscovite	KAl <sub>3</sub> Si <sub>3</sub> O <sub>11</sub> .H <sub>2</sub> O	6, 4	-1, 63
Biotite	K(Mg,Fe) <sub>3</sub> AlSi <sub>3</sub> O <sub>11</sub> .H <sub>2</sub> 0	4	65
Calcium aluminate	$Ca_3Al_4O_7$	4	71
Sodium aluminate	NaĂlO <sub>2</sub>	4	76
Philipsite	(K,Ca)AlSi <sub>2</sub> O <sub>6</sub> .H <sub>2</sub> O	4	55
K-Poly(sialate-siloxo)	KAlSi <sub>2</sub> O <sub>6</sub> .H <sub>2</sub> O	4	55



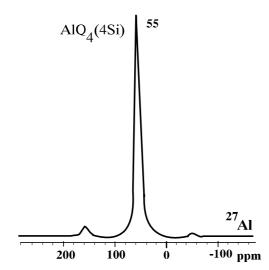


Fig. 3: <sup>27</sup>Al MAS-NMR spectrum for K-PSS GEOPOLYMITE<sup>®</sup> binder

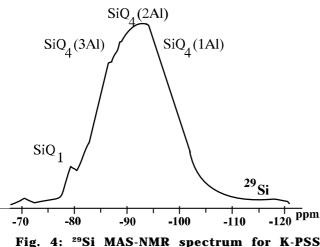


Fig. 4: <sup>29</sup>Si MAS-NMR spectrum for K-PSS GEOPOLYMITE® binder

<sup>27</sup>Al MAS-NMR spectroscopy of all (Na,K)-PSS and K-PSS showed <sup>27</sup>Al chemical shifts in the range of 55 ppm from  $[Al(H_2O)_6]^{3+}$  identical to the spectrum displayed in Fig.3, which indicates that the aluminium is of the  $AlQ_4(4Si)$  type and is tetrahedrally coordinated. The absence of any other resonance and the extremely narrow peak at 55 ppm, excludes any residual singular building units of low molecular weight such as dimers and trimers. (Na,K)-PSS and K-PSS are true three-dimensional framework silico-aluminates with polymeric building units. However, <sup>27</sup>Al MAS-NMR cannot differentiate between the various frameworks proposed for geopolymeric materials based on poly(sialate) (Si-O-Al-O-), poly(sialate- $(Si-O-Al-O-Si-O-)_n$ siloxo) poly(sialate-disiloxo)(Si-O-Al-O-Si-O-Si-O-), polymeric building units. This differentiation can be carried out with <sup>29</sup>Si MAS-NMR spectroscopy.

#### <sup>29</sup>Si MAS-NMR Spectroscopy

As displayed in Fig.4, K-PSS gives a broad resonance at -94,5 ppm (-92 to -98) associated with a signal at -87 ppm, a small resonance at -81,5 ppm and a small peak at -79 ppm. The later resonance at

page -6-

-79 ppm is narrow which means that it relates to an ordered environment different from the disordered main part of the matrix. Broad resonances are generally found in zeolitic gels, before crystallization of the zeolites. The resonances found for «disordered» <sup>29</sup>Si in K-PSS, namely -81,5 ppm, -87 ppm and -94,5 ppm (-92 to -98 ppm), can be assigned to SiQ<sub>4</sub>(4Al), SiQ<sub>4</sub>(3Al), SiQ<sub>4</sub>(2Al) and SiQ<sub>4</sub>(1Al) respectively. The narrow <sup>29</sup>Si shift at -79 ppm is related to nesosilicates (Q<sub>0</sub>,Q<sub>1</sub>), monomeric or dimeric silicates. Silico-aluminates with an atomic ratio Si/Al>2 generally display several <sup>29</sup>Si resonances suggesting that the Si and Al tetrahedras are not regularly ordered along the polymeric chains. Tab.2 displays <sup>29</sup>Si MAS-NMR data for several natural and synthetic silico-aluminates which clearly show the presence of all SiQ(nAl) sites within the frameworks. On the other hand, silico-aluminates with atomic ratio Si/Al=1, only exhibit Si(4Al) sites.

			<sup>29</sup> Si chemical shifts (ppm from TMS)				
Zeolite	Formula	Si/Al	Si(4Al)	Si(3Al)	Si(2Al)	Si(1Al)	Si(0Al)
Zeolite A	NaAlSiO <sub>4</sub> .H <sub>2</sub> O	1.0	-88.9	-	-	-	-
Analcime	NaAlSi <sub>2</sub> O <sub>6</sub> .H <sub>2</sub> O	2.0	-	-92.0	-96.3	-101.3	-108.0
Leucite	KAlSi <sub>2</sub> O <sub>6</sub>	2.0	-81.0	-85.2	-91.6	-97.4	-101.0
Sodalite	NaAlSiO <sub>4</sub> .H <sub>2</sub> O	1.0	-84.8	-	-	-	-

The K-PSS <sup>29</sup>Si MAS-NMR spectrum suggests that the structural model of K-PSS (Fig. 5) could be assigned to hydrated Leucite, in agreement with the proposed chemical mechanism suggested in earlier studies.

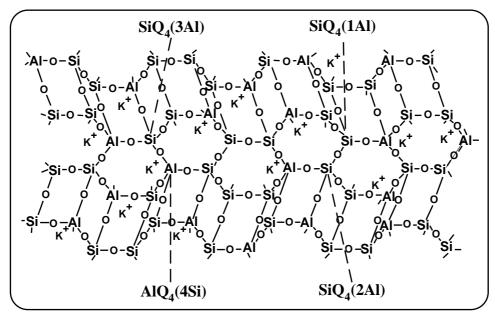


Figure 5: Proposed structural model for K-Poly(sialate-siloxo) Geopolymer.

## AMORPHOUS (K-CA) (Si-O-Al-O-Si-O-) POLY(SIALATE-SILOXO) CEMENT.

Geopolymer cements are acid-resistant cementitious materials (trade names PZ-Geopoly® and Geopolycem®), with zeolitic properties, developed in Europe by our group of companies «GEOPOLYMERE». Geopolymerization involves the chemical reaction of alumino-silicate oxides (Al<sup>3+</sup> in IV-V fold coordination), with alkali and calcium polysilicates, yielding polymeric

page -7-

 $2(\text{Si}_{2}\text{O}_{5},\text{Al}_{2}\text{O}_{2})+\text{K}_{2}(\text{H}_{3}\text{SiO}_{4})_{2}+\text{Ca}(\text{H}_{2}\text{SiO}_{4})_{2} \Rightarrow (\text{K}_{2}\text{O},\text{CaO})(8\text{SiO}_{2},2\text{Al}_{2}\text{O}_{3},\text{nH}_{2}\text{O})$ 

Si-O-Al bonds, for instance:

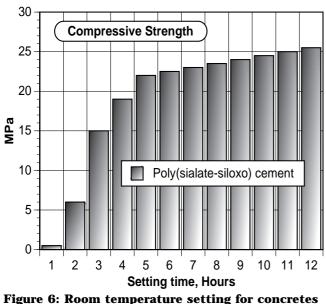


Figure 6: Room temperature setting for concretes made of (K-Ca)-Poly(sialate-siloxo), PZ-Geopoly® cement.

#### MAS-NMR Spectroscopy

Tailored alumino-silicate geopolymeric PZ-Geopoly® cement [19] comprises major compounds, namely:

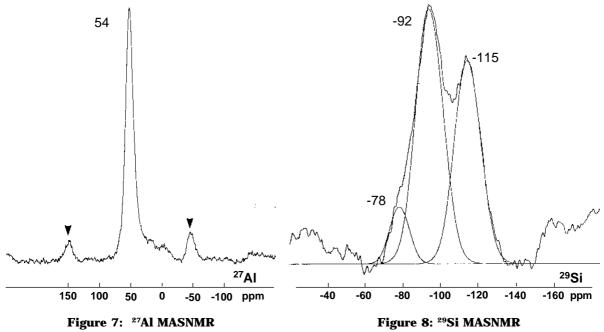
- specific alumino-silicates of the kaolinitic clay species, calcined at 750°C;

- alkali-disilicates  $(Na_2, K_2)(H_2SiO_4)_2$ 

- calcium disilicates  $Ca(H_2SiO_4)_2$  produced by the alkali-reaction with blastfurnace slag - silica fume from ferro-silicon.

This cement hardens rapidly at room temperature and provides compressive strength in the range of 20 MPa, after only 4 hours at 20°C, when tested in accordance with the standards applied to hydraulic binder mortars. The final 28-day compressive strength is in the range of 70-100 MPa, (see Figure 6).

The use of MASNMR Spectroscopy (Magic Angle Spinning Nuclear Magnetic Resonance) for the structural determinations of alkali-activated cements is still in its earliest stages. Nevertheless the technique is a very powerful one. Our preliminary study involving <sup>27</sup>Al MASNMR, singular peak at 54 ppm, AlQ<sub>4</sub>(4Si) unit, and <sup>29</sup>Si MASNMR, major band at -92 ppm, SiQ<sub>4</sub>(2Al) unit, small band at -78 ppm, SiQ<sub>0</sub> unit, band at -115 ppm related to un-reacted silica-fume



for (K-Ca)-Poly(sialate-siloxo) Geopolymer cement.

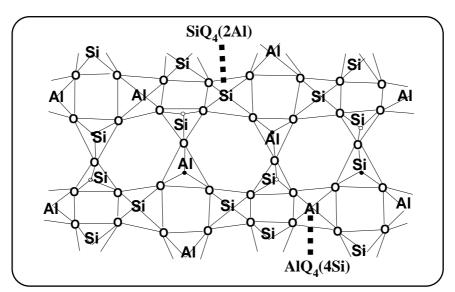


Figure 9: proposed structural model for (K-Ca)-Poly(sialate-siloxo) cement

 $(SiO_2)$ , (see Fig. 7, 8) and the proposed structural model (Fig. 9) reveal that geopolymeric cements are the synthetic analogues of tecto-alumino-silicates.Tab. 4 compares the chemical make up of some natural tecto-alumino-silicates like Italian pozzolan, Rhineland trass(a pozzolanic material found in Germany) and geopolymer cement PZ-Geopoly®.

Table 4: Oxides and Alkali content, % by weight, in (K-Ca)-Poly(sialate-siloxo) PZ-Geopoly® cement
and natural tecto-alumino-silicates (pozzolans).

	PZ-Geopoly	Pozzolan	Rhineland Trass
SiO <sub>2</sub>	59.16	54	57
$Al_2 \tilde{O}_3$	17.58	19	20
CaO	11.1	10	6
MgO	2.93	1.5	2
K <sub>2</sub> O,Na <sub>2</sub> O	9.2	10.6	7

## **BLENDED PORTLAND/GEOPOLYMER CEMENT**

The original concept of the American high early strength cement Pyrament® was to take advantage of the good properties of Geopolymer cement with the low cost manufacture of Portland cement. The Pyrament® cement which was ultimately developed is very close to alkaliactivated pozzolanic cement [20]. Pyrament® cement comprises 80% OPC and 20% geopolymeric materials, activated with potassium carbonate and retarded with citric acid.

MAS-NMR spectroscopy of fully hydrated Pyrament® blended cements is displayed in Fig.16 and Fig. 17. <sup>27</sup>Al spectrum shows the expected 3 ppm peak of the hydrated Portland phase and the additional 54 ppm peak related to the Geopolymer phase. In the <sup>29</sup>Si spectrum, the hydrated Portland phase provides the SiQ<sub>0</sub> and SiQ<sub>1</sub> units typical for CSH, respectively at -76 ppm and -81 ppm, whereas the additional broad band between -85 ppm and -100 ppm characterises SiQ<sub>4</sub> units like those found in tecto-alumino-silicates, i.e. Geopolymer cement.

### **PROPERTIES OF GEOPOLYMER CEMENTS**

#### **Toxic waste management**

Zeolitic materials are known for their abilities to adsorb toxic chemical wastes. Geopolymers behave similarly to zeolites and feldspathoids. They immobilise hazardous elemental wastes within the geopolymeric matrix, as well as act as a binder to convert semi-solid waste into an adhesive solid. Hazardous elements present in waste materials mixed with geopolymer compounds are «locked» into the three dimensional framework of the geopolymeric/zeolitic matrix.

Geopolymeric cements designed for waste containment provide early-high strength development which can be enhanced with the adjunction of microwave preheating devices aimed at raising the inside temperature of the waste form up to 30-35°C. Following curing at room temperature yields solid, monolithic, high-strength (100 MPa compressive strength) Geopolymer waste forms. Ambient temperature processing of Geopolymer based waste forms deals essentially with the safe and innocuous disposal of toxic and hazardous wastes and mine tailings. The method involves producing and innocuous material with improved strength and acid resistance.

Many of the contaminated soils contain both inorganic and organic toxic compounds. For wastes with both of these hazards (mixed-wastes), in situ immobilization offers the one-step treatment advantages of speed and economy. According to Dole [21], without any treatment, such hazardous materials require a special landfill with double plastic-and-clay liners and leachate collection systems. These lined hazardous waste landfills are difficult and expensive to install. Also, they require long-term monitoring (30 years) and show high rates of failure in the first decade. On the other hand, geopolymer monoliths are easier to install and are maintenance free. Monitoring becomes inconsequential because the geopolymeric materials conduct no measurable amounts of water (Table.5).

Table 5	: Permeability	values in cm/s:
---------	----------------	-----------------

sand	10 <sup>-1</sup> to 10 <sup>-3</sup>
clay	10-7
granite	10-10
Fly Ash cement	10 <sup>-6</sup>
Portland cement	10-10
Geopolymer cement	10-9

Also, the binding matrices control the maximum credible concentrations of hazards in the leachates and keep them below known health effect levels. In addition, geopolymer monoliths can hold the hazards below the detection limits of analytical methods.

## *Immobilization technologies with geopolymeric materials* [22-26] have three goals.

<u>The first goal</u> is to seal the hazardous materials into an impermeable monolith. This prevent the direct contact of potential leachates, like ground water and percolating rain. Conventional cheap inorganic binders, soluble silicate based, Portland cement based, fly-ash-lime based, are unsuited for solidification of various industrial wastes, particularly those containing:

page -10-

- sodium salts of arsenate, borate, phosphate, iodate and sulphides;

- salts of magnesium, tin, zinc, copper, lead.

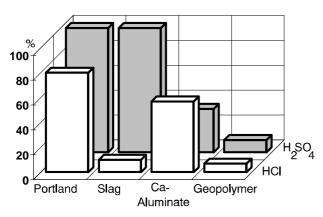
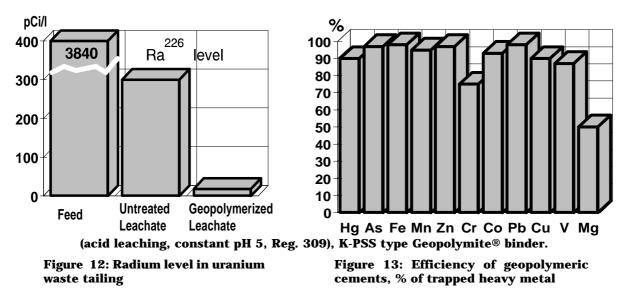


Figure 11: Break up in acidic environment (5% acid solutions) for Portland cement, blended slag/Portland, Ca-aluminate cement and Poly(sialate-siloxo) cement.

Conventional inorganic binders are also unsuited for solidification of end-product residues with high sulphide contents. These mineral and organo-metallic wastes generate sulphuric acid which leaches out heavy metals. Unlike conventional Portland cement, geopolymeric cements do not rely on lime and are not dissolved by acidic solutions (Fig.11). Portland based cements (plain and slag blended) are destroyed in acidic environment. Calcium aluminate cement is expensive to produce, and does not behave satisfactorily, having 30 to 60% of weight loss (destruction). Geopolymeric cements, Potassium-Poly(sialate-siloxo) type, Geopolymite®, remain stable with a loss in the 5-8 % range.

The second goal is to design a solid matrix that binds the specific hazardous elements. This reduces the mobility of the hazards within the monoliths. A research program on toxic waste stabilisation was funded by CANMET Canada (1988) (Canada Centre for Mineral and Energy Technology) [27]. Fig.12 and Fig.13 display examples of the results obtained at Ontario Research Foundation (Canada) on the innocuous solidification and stabilisation of non-metallic and uranium mining tailings. These testing procedures, used in the fundamental research program were conducted in accordance with the Government of Ontario Ministry of Environment regulatory standards (Regulation 309); they represent "worst case" scenarios. Reg. 309 specifies that the solid is pulverized in order to expose a maximum surface area to the acidic solutions, and leached in solutions of acetic acid, 24 hours at constant pH 5, which represents an environment far more harsh than any which will be encountered in natural conditions.



The pollutants have become locked into the three dimensional geopolymeric-zeolitic framework.

page -11-

Acid-resistant geopolymeric containment has been shown to greatly minimize the leaching of iron, cobalt, cadmium, nickel, zinc, lead, arsenic, radium and uranium.

The third goal is to make a durable monolith that weathers environmental stresses. Using ancient building materials from Rome and earlier civilisations as models, we are able to formulate durable, impermeable monoliths which will endure at least 2,500 to 5,000 years of weathering. In the types of consolidation known in the prior art, the hazardous waste is agglomerated with Portland cement or silicate binders or lime blended fly ashes, and it is assumed that the matrix will not deteriorate. Yet, comparative studies of restorations performed on archaeological buildings dating from the Roman time show that modern Portland cement is strongly affected by aggressive climatic conditions and does not last more than 50 years, whereas Roman mortars are unaffected, even after more than 2000 years. Our studies performed at the Institute for Applied Archaeological Sciences, Barry University, Florida, USA, have demonstrated that the pozzolanic formulation used by the Romans, involved a geopolymeric setting, yielding zeolitic material. Older mortars were studied, such as the lime mortars of Jericho and Tell-Ramad, dating as far as 7000 BC, and which contain up to 40% by weight of analcime zeolite . Ancient concretes and mortars demonstrate the exceptional durability of zeolitic cements, analogous to synthetic geopolymers discussed here, and are indicative of the erosion resistance which can be expected of modern geopolymeric cements.

## Acid-resistant geological barriers.

The rapid hardening geopolymeric cement develops compressive strengths higher than 15-20 MPa as early as after 4 hours at 20°C. The final 28-day compression strength is in the range of 70-100 MPa.

The potential applications involve:

- massive concrete panels or grouts,
- fiber reinforced sheets, with high-tech or low-tech fibers and fabrics reinforcements,
- expanded (foam) panels or grouts.

# Geopolymeric concretes and the «Green-House» Global-Warming Challenge

Exhaustive discussions on this interesting topic are to be found in the literature [28, 29]. Planed  $CO_2$  related energy taxes are focusing essentially on fuel consumption, not on actual  $CO_2$  emission measured at the chimneys. Ordinary Portland cement results from the calcination of limestone (calcium carbonate) and silica according to the reaction:

$$5CaCO_3 + 2SiO_2 \Rightarrow (3CaO,SiO_2)(2CaO,SiO_2) + 5CO_2$$

The production of 1 tonne of cement directly generates 0.55 tonnes of chemical- $CO_2$  and requires the combustion of carbon-fuel to yield an additional 0.40 tonnes of  $CO_2$ .

<u>To simplify:</u>  $1 T of cement = 1 T of CO_{2}$ .

Discussions with representatives of the cement industry confirmed that taxation based only on fuel consumption would lead to a cement price increase of 20%, whereas taxation based on actual  $CO_2$  emission would multiply cement price by 1.5 to 2. The 1987 1 billion metric tonnes world production of cement accounted for 1 billion metric tonnes of  $CO_2$ , i.e. 5% of the 1987 world  $CO_2$  emission. This was equivalent to the  $CO_2$  generated by the entire Japanese industrial activity. In

page -12-

developing countries, the increase in cement production has followed an exponential trend since the seventies, contrasting sharply with western countries (USA, EC) where cement production remains constant. Under these conditions, a world-wide freeze of  $CO_2$  emission at the 1990 level as recommended by international institutions, could easily be conceived in western countries but, in contrast, is incompatible with the extremely high cement development needs of less industrialised countries. With the assumption that Europe (EC) and USA will commit themselves to such a freeze, developing countries' cement production will continue to grow and become one or the major sources of  $CO_2$  emission, as shown by Table 6.

Table 6: BaU values for World Cement-CO <sub>2</sub> with 2.5% and 5% yearly increase and «frozen» Europe
(EC) total CO <sub>2</sub> emission at 1990 level, million metric tonnes (MT.)

2				
year	1990	2000	2015	
Europe (EC) total $CO_2$ (freeze)	3500	3500	3500	
2.5% World Cement $\tilde{CO}_2$ increase	1100	1410	1950	
5% World Cement CO <sub>2</sub> increase	1100	1800	3500	

Present cement production growth ranges from 5% (China, Japan) to 16% (Korea, Thailand) and suggests an average growth ratio in favour of the 5% increase scenario. In 25 years from now, world cement  $CO_2$  emissions could equal the 3,500 million tonnes total  $CO_2$  production of Europe (EC), -industry+energy+transportation -, or 18% of present world  $CO_2$  emission. This addresses the need for a drastic change in the cementitious systems involved in the utilization of concrete, through the manufacture of new types of cement which do not rely on the calcination of limestone (and accompanying release of  $CO_2$ ). The geopolymeric reaction

$$2(\text{Si}_{2}\text{O}_{5},\text{Al}_{2}\text{O}_{2})+\text{K}_{2}(\text{H}_{3}\text{SiO}_{4})_{2}+\text{Ca}(\text{H}_{3}\text{SiO}_{4})_{2} \Rightarrow (\text{K}_{2}\text{O},\text{CaO})(8\text{SiO}_{2},2\text{Al}_{2}\text{O}_{3},\text{nH}_{2}\text{O})$$

yields low-CO<sub>2</sub> cementitious materials providing similar or even better properties than current high-CO<sub>2</sub> Portland cement.

## Comparison between CaO, $Na_2O$ and $K_2O$ cementitious systems.

The molecular units of any cement are the  $(SiO_4)$  and  $(AIO_4)$  tetrahedra. From a molecular weight point of view, and for the simplification of the following demonstration, it is useful to assimilate  $(AIO_4)$  tetrahedra with  $(SiO_4)$ . There molecular weights are respectively 91 and 92, i.e. equivalent. Portland cement is based on the hydration of the calcium silicate yielding a molecular structure based on 3 CaO for 1  $(SiO_4)$ , precisely 2.7 CaO  $(1.7CaO + 1 Ca(OH)_2)$ . Geopolymeric cement of the poly(sialate-siloxo) type, (Na,K)-PSS, comprises a structure based on 1 Na<sub>2</sub>O for 6  $(SiO_4)$ equivalent, [one Na<sup>+</sup> for one (Si-O-Al-O-Si-O-) unit]. Same is the case for potassium-based geopolymeric cement which has a structure based on 1 K<sub>2</sub>O for 6  $(SiO_4)$ .

Table 7 compares the amount of  $(SiO_4)$  produced with one oxide mole CaO, Na<sub>2</sub>O, K<sub>2</sub>O, and the amount of cement produced with 100g of oxide, respectively. Portland plain means regular ordinary Portland cement. Portland blended 50/50 results from the addition of 50% blastfurnace slag. The oxide CaO refers only to the Portland part. *In the present demonstration, the CaO introduced by slag is not integrated into the calculation. In terms of energy and carbon-dioxide emission, the by-product slag provides a beneficial dilution factor.* Geopolymeric binders and cements are of 3 types. Reference 1 relates to a binder called Geopolymite® 50, successfully tested for the containment of hazardous and radioactive wastes. References 2 and 3 relate to new cements PZ-Geopoly®, also dedicated to environmental purposes, with high-early strength. The calcium cation, which reacts chemically with the other geopolymeric ingredients, originates from

page -13-

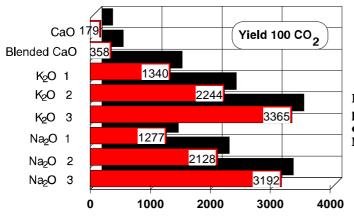
blastfurnace slag. As explained above, it is not integrated in the present calculation.

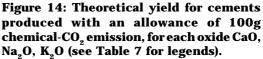
Na-PSS 1	refers to Na-(Si-O-Al-O-Si-O-)
K-PSS 1	refers to K-(Si-O-Al-O-Si-O-)
Na-PSS 2	refers to the compound (0.6Na,0.2Ca)-(Si-O-Al-O-Si-O-)
Na-PSS 3	refers to the compound (0.4Na,0.3Ca)-(Si-O-Al-O-Si-O-)
K-PSS 2	refers to the compound (0.6K,0.2Ca)-(Si-O-Al-O-Si-O-)
K-PSS 3	refers to the compound (0.4K,0.3Ca)-(Si-O-Al-O-Si-O-)

Table 7: Amount of  $(SiO_4)$  produced with one oxide mole CaO,  $Na_2O$ ,  $K_2O$ , and amount of cement produced with 100g of oxide, for Portland-based cements, geopolymeric binders and cements (Geopolymite<sup>®</sup> 50 and PZ-Geopoly<sup>®</sup>), respectively.

cement type		oxide	$(SiO_4)$	100g
				oxide yield
Portland cement	plain	CaO	0,3	155g
	blended	CaO	0,6	310g
Geopolymite®	Na-PSS 1	$Na_{2}O 1$	6	990g
binders	K-PSS 1	$\tilde{K_{2}O1}$	6	687g
PZ-Geopoly®	Na-PSS 2	$Na_{2}O 2$	10	1650g
cements	Na-PSS 3	$Na_{2}O3$	15	2475g
	K-PSS 2	$\tilde{K_2O2}$	10	1145g
	K-PSS 3	$K_{2}^{2}O_{3}$	15	1717g

Another interesting fact arises on comparing the amount of cements which can be manufactured with an allowance of 100g chemical-CO<sub>2</sub> emission. Under the assumption that the production process for all oxides involves the calcination of carbonates, such as calcium carbonate (limestone) CaCO<sub>3</sub>, sodium carbonate (soda) Na<sub>2</sub>CO<sub>3</sub>, potassium carbonate (potash) K<sub>2</sub>CO<sub>3</sub>, it becomes interesting to calculate the theoretical yield for 100g chemical-CO<sub>2</sub> emission. This unique comparison, displayed in Fig. 14, highlights the extraordinary potential of the geopolymeric mechanism. In terms of identical carbon-dioxide emission, the geopolymer chemistry enables the manufacture of 5 to 10 times more cement than portland technology, with similar investment and lower energy cost. Introducing geopolymeric cements, not only for environmental uses, but also in construction and civil engineering, would reduce carbon-dioxide emission caused by the cement and concrete industries by 80 to 90%. This perspective would allow an unlimited development in the Third World.





page -14-

### **DISCUSSION:** Alkali-Aggregate Reaction and MASNMR Spectroscopy

#### **Alkali-Aggregate-Reaction**

The fostering of alkali-based cements means a dramatic change in the research and development presently carried out in Western countries[30]. Alkalis are generally thought of as the cause of deleterious Alkali-Aggregate-Reaction. As a consequence, the tendency has been to avoid any addition of alkali in O.P.C. and commonly to require from the cement manufacturers the supply of low-alkali cements. On the other hand, papers by Mehta [31], Davis & al. [32], Mindess and Young [33] and Roy [34] have shown that the addition of alkaline natural pozzolans (potassium or sodium alumino-silicates) substantially reduces the Alkali-Aggregate-Reaction of high-alkali

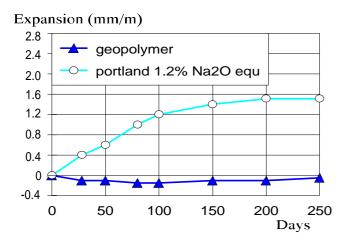


Figure 15: Alkali-Aggregate Reaction; ASTM C227 bar expansion for Poly(sialate-siloxo) Geopolymer cement and ordinary Portland Cement

cements. Sersale and Frigione [35] went further by suppressing the Alkali-Aggregate-Reaction with the addition of zeolites (alkali-alumino-silicates), such as chabazite and phillipsite. Finally, Haekkinen [36], Metso [37], Talling and Brandstetr [38] are claiming that alkaliactivated alumino-silicate binders, alkaliactivated slags, do not generate any Alkali-Aggregate-reaction. Fig. 15 displays the results of the tests carried out according to ASTM C227 bar expansion on Poly(sialatesiloxo) cement and O.P.C..

Geopolymer cements, even with alkali contents as high as 9.2%, do not generate any dangerous alkali-aggregate reaction.

# MASNMR Studies of Alkali-activated Portland Cements and High-alkali Geopolymeric cements.

The action of the alkalis is uncertain and the effects of such factors as concentration gradients, kinetic of nucleation, alkali migration are not fully understood. However, recently some progress has been made through the use of Magic Angle Spinning Nuclear Magnetic Resonance (MASNMR), by collecting data on the structure of alkali-activated calcium-silicates (Portland cement), alkali-activated alumino-silicates (Geopolymer) and alkali-activated Geopolymeric blended cements [19, 39, 40]. In 1982 Lippmaa and his colleagues followed the hydration of tricalcium silicate with <sup>29</sup>Si MASNMR [41]. Other papers by Young [42], Hjorth & al. [43], Rodger & al. [44], showed that the kinetics of SiO<sub>4</sub> polymerization which occurs during the hydration of tricalcium silicate follows a series of well-defined steps starting from the monomer ( $Q_0$ ), followed closely by the formation of dimer ( $Q_1$ ) and later by a more complex trimer/tetramer ( $Q_2$ ) and expected finite linear polymeric chain.

Preliminary <sup>27</sup>Al MASNMR investigations of the hydration of Portland cement by Hjorth & al. [43] and following paper by Skibsted [45] have shown that it is possible to follow the hydration of the calcium aluminate species, 4-coordinated  $AlQ_0$  into 6-coordinated  $AlO_6$ , in spite of the low

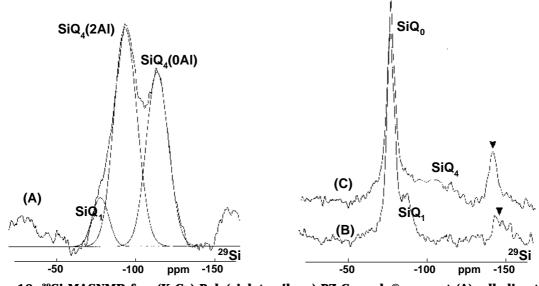
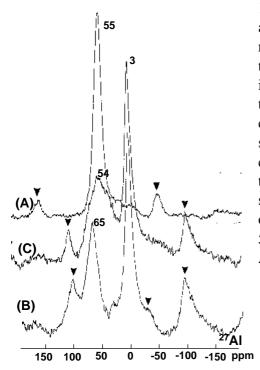


Figure 16: <sup>29</sup>Si MASNMR for (K-Ca) Poly(sialate-siloxo) PZ-Geopoly<sup>®</sup> cement (A), alkali-activated Portland cement ( $K_2O$ = 3.5%) (B), Pyrament<sup>®</sup> cement ( $K_2O$ = 3.5%) (C), after hydration and hardening.

Al content. Alkali-activated O.P.C. has two distinct <sup>27</sup>Al chemical shifts, one in the range of 65 ppm, which indicates that the aluminium is tetrahedrally coordinated and is of the  $AlQ_3(3Si)$  type, and the second in the range of 0 ppm typical for hydrated 6-coordinated  $AlO_6$  compounds (Fig.



17). Recent published study shows a similar effect in alkali-activated slag [46]. The intensity of the AlQ<sub>3</sub>(3Si) resonance at 65 ppm is a function of the alkali concentration which indicates that the alkali cations are less involved in the formation of the AlO<sub>6</sub> hydrate species but rather are taking part in the formation of the Al substituted C-S-H-compounds. The free hydroxyl ions of the AlQ<sub>3</sub>(3Si) structural unit could be responsible for the alkali ion concentration found in the pore fluid of concrete and for the deleterious alkali-aggregate reaction. The addition of selected synthetic alumino-silicates [19], essentially those displaying <sup>27</sup>Al MASNMR resonance in the range of 20-50 ppm, transformed any AlQ<sub>3</sub>(3Si) units into stable AlQ<sub>4</sub>(4Si) geopolymeric unit with 55 ppm<sup>27</sup>Al resonance.

Figure 17: <sup>27</sup>Al MASNMR for (K-Ca) Poly(sialate-siloxo) PZ-Geopoly<sup>®</sup> cement (A), alkali-activated Portland cement ( $K_2O$ = 3.5%) (B), Pyrament<sup>®</sup> cement ( $K_2O$ = 3.5%) (C), after hydration and hardening.

 Table 8: Al-coordination, <sup>27</sup>Al chemical shift and AlQ<sub>n</sub> units, in alkali-activated cements and Poly(sialate-siloxo) cement.

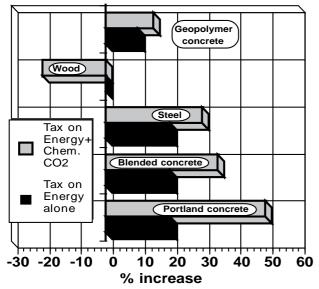
Name	Coordination	Chemical shift (ppm)	AlQn
K-PSS Geopolymer	4	55	$AlQ_4(4Si)$
(K,Ca)-Geopolymeric cement	4	55	$AlQ_4(4Si)$
Alkali-activated Portland Cement	6,4	66, 3	$AlQ_3(3Si)$
Alkali-activated Pyrament cemen	t 6, 4	54, 3	$AlQ_4(4Si)$
Alkali-activated synthetic slag	6,4	65, 3	AlQ <sub>3</sub> (3Si)

page -16-

# TERMINOLOGY: GEOPOLYMER VS. ALKALI-ACTIVATED ALUMINO-SILICATE

We mentioned above that, because alkalis are generally thought of as the cause of alkaliaggregate-reaction, the present tendency is to avoid any addition of alkali in ordinary Portland cement. According to the terminology generally in use by cement scientists and concrete experts, both cementitious systems discussed above in terms of the relationship between alkali-aggregatereaction and <sup>27</sup>Al MASNMR spectroscopy, should be named «alkali-activated cements» [47]. Yet, the cement which resonates at 55 ppm, AlQ<sub>4</sub>(4Si) building units (Fig.17 and Table 8), does not generate any deleterious alkali-aggregate-reaction (Fig. 15, ASTM C227 bar expansion test), whereas the cement which resonates at 66 ppm, AlQ<sub>3</sub>(3Si) building units, reacts with susceptible silica. In addition, in the first cement category, the SiO<sub>4</sub> tetrahedrons are of the three-dimensional cross-linked framework (Q<sub>4</sub>) type, SiQ<sub>4</sub>(3Al)-SiQ<sub>4</sub>(2Al)-SiQ<sub>4</sub>(1Al) (Fig. 16), and are essentially different from the Si(Q<sub>0</sub>), Si(Q<sub>1</sub>), monosilicate and disilicate structures of calcium silicate hydrates, which are the main constituents of the second alkali-activated Portland cement category. It becomes obvious that the terminology in use generates confusion and is a severe obstacle for any further beneficial scientific and commercial developments of alkali cementitious systems.

The concept of Geopolymer and Geopolymerization is well accepted in the science and technologies involving advanced materials. Geopolymers result from the polycondensation of polymeric alumino-silicates and alkali-silicates, yielding three-dimensional polymeric frameworks. Cement scientists should admit that cements involving alkali contents of 9.2% and higher, which do not generate any dangerous alkali-aggregate reaction, cannot comply with the existing codes and guidelines and should get a distinct appellation. To call them Geopolymer cements or Geopolymeric cementitious compounds or Poly(sialate) cements, focuses on their unique properties without being confused with regular alkali-activated Portland cements.



# CONCLUSION

Figure 18: Estimated increase or decrease of production costs for construction materials, due to planed Eco-taxes on Energy alone or on actual  $CO_2$  emissions (Energy+Chem.CO<sub>2</sub>).

Eco-taxes, when applied, would have a major impact on the evolution of production costs for construction materials. Fig. 18 displays our estimation for Portland cement based concretes (50% increase in costs), to be compared with other materials such as steel (30% increase), wood (20% decrease) and Geopolymer cement based concretes (15% increase). Wood absorbs carbon-dioxide and it is likely that this material might be subsidised and get reduction in costs as high as 30%.

60 According to the US Corps of Engineers «..alkali-activated alumino-silicate binders (cements) have the potential to become the best and in many cases the most economical binder for routine construction and may evolve into a page -17-

*new generation of building materials*». Geopolymer cements are manufactured in a different maner than that of Portland cement. It does not require extreme high temperature kilns, with large expenditure of fuel, nor does it require such a large capital investment in plant and equipment. Thermal processing of naturally occurring alkali-silico-aluminates and alumino-silicates (geological resources available on all continents) provides suitable geopolymeric raw-materials. The author is involved in the European programs GEOCISTEM which is presently fostering the industrial development of this geological route, and seeks to manufacture cost-effectively cements for applications dealing primarily with the long term containment of hazardous and toxic wastes. The technology reduces also the energy consumption during cement manufacturing. Introducing these low-CO<sub>2</sub> geopolymeric cements, not only for environmental uses, but also in construction and civil engineering, would reduce CO<sub>2</sub> emission caused by the cement and concrete industries by

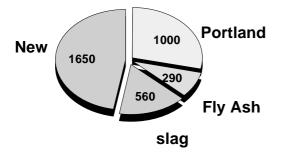


Figure 19: Distribution of BaU world cement market for the year 2015, total 3500 million tonnes, assuming Portland world production frozen at 1990 level. 80%. In year 2015, assuming that world Global Climate treaties might authorise an amount of Portland clinker production in the order of 1000 million tonnes (frozen world production capacities for 1990) to be blended with 290 million tonnes of fly ash and 560 million tonnes of granulated slag, the complementary need for new low-CO<sub>2</sub> cementitious materials, in the range of 1650 million tonnes, would be easily covered by these novel cements and would allow an unlimited development of concrete infra-structures in our Global Economy (Fig. 19) (see further developments on this topic in

references [28-29]).

\*) Geopolymite, Geopolycem, PZ-Geopoly are trademarks of Cordi-Geopolymère SA, France. Pyrament is a trademark of Lone Star Industries Inc., USA.

## REFERENCES

- 1- Davidovits J. and Orlinski J. eds., *Proceedings of Geopolymer* '88, European Conference on Soft Mineralurgy, Université de Technologie, Compiègne, France, Vol. 1-2, 1988.
- 2- Weiss R., Anorganisher Kunststoff, Zwischen Beton und Keramik, *Chemische Rundschau*, 39, Nov. 21 (1986), p.1. See also, Davidovits J., Transfer and Exploitation of Scientific and Technical Information, EUR 7716, p. 316, Commission of the European Communities, Luxembourg 1982.
- 3- Barrer R.M., Some Researches on Silicates: Mineral Syntheses and Metamorphoses, *Trans. Brit. Ceramic. Soc.*, 56, 155-175, 1957.
- 4- Breck D.W., Zeolite Molecular Sieves, J. Wiley & Son ed., New York 1974.
- 5- Davidovits J., Mineral Polymers and Methods of Making them, US Patent 4,349,386 (1982); Synthetic Mineral Polymer Compound of the Silicoaluminates Family and Preparation Process, US Patent 4,472,199 (1984). see also, Davidovits, J. and Sawyer, J.L., Early High-Strength Mineral Polymer, US Patent 4,509,985 (1985).
- 6- Blumenthal R.G., Lone Star Unveils a Cement ..., *The Wall Street Journal*, Oct. 28, 1988, B4; see also Developments to Watch, *Business Week*, May 4, 1987, p. 75; see also P. Zurer, Fast-curing, stronger cement developed, *Chemical & Engineering News* 67, N°7, pp. 37-38, 1989, and Davidovits, J., *Chemical & Engineering News* 67, N°27, pp. 4-5, 1989.
- 7- Glukhovsky V.D., Ancient, Modern and Future Concretes, *Durability of Concrete, Aspect of admixtures and industrial products*, 53-62, Swedish Council for Building Research, Gothengurg, Sweden, 1989.
- 8- Malone P.G., Randal C.A. and Kirkpatrik T., Potential for Use of Alkali-Activated Silico-Aluminate Binders in Military Applications, *Report* WES/MP/GL-85-15, Corps of Engineers, Vicksburg, Mississipi, 1986.
- 9- Glukhovsky V.D., Rostovskaya G.S. and Rumyna G.V., High Strength Slag-Alkaline Cements, 7th International Congress on the Chemistry of Cement, Paris, Vol.III, 164-168, 1980.

page -18-

- 10- Talling B., «Hydraulic Properties of Slags and Fly Ashes Methods to Measure and Estimate Them, 1st Intern. Conf. on the Use of Silica Fume, Slag and Other Mineral By-Products in Concrete, Montebello Canada, 11 pp., 1983.
- 11-Davidovits J., Acient and Modern Concretes, Concrete International: Design & Construction, 9 N°12, 23, 1987.
- 12- Davidovits J., Synthesis of New High-Temperature Geo-Polymers for Reinforced Plastics/Composites, SPE PACTEC '79, Society of Plastic Engineers, Brookfield Center, USA, p.151-154, 1979.
- Davidovits J., Geopolymers: Inorganic polymeric new materials, J. Thermal Analysis, Vol. 37, pp. 1633-1656, 1991.
- 14-Neuschäffer K.H., Engels H.W., Spielau P. and Zoche G., Bauteilverkleidungen aus anorganischen Formmassen, *European Patent* 0 111 862, 1984.
- 15- Lippmaa, E., Mägi, M., Samoson, A., Engelhardt, G. and Grimmer, A.R., Structural Studies of Silicates by Solid-State High-Resolution 29 Si NMR, J. Phys. Chem. Soc. 102, 4889-4893, 1980.
- 16- D. Müller, W. Gressner, H.J. Behrens, G. Scheler, Chem. Phys. Lett., 79, p. 59, 1981.
- 17- De Jong B.H.W.S., Schramm C.M. and Parziale V. E., Polymerization of silicate and Aluminate tetrahedra in glasses, melts, and aqueous solutions -IV. Aluminum coordination in glasses and aqueous solutions and comments on the aluminum avoidance principle, *Geochimica et Cosmochimica Acta*, Vol.47, 1223-1236, 1983.
- Klinowski J., Nuclear Magnetic Resonance Studies of Zeolites, *Progress in NMR Spectroscopy*, Vol.16, 237-309, 1984.
- 19- Davidovits J., Method for Eliminating the Alkali-Aggregate-Reaction in Concrete and Cement thereby Obtained, Internan. Patent Appl. PCT/FR91/00007 WO 91/11405, 1991.
- Heitzmann R.F, Gravitt, B.B. and Sawyer, J.L., Cement Composition Curable at Low Temperature, US Patent 4,842,649, 1989.
- 21- Dole L.R., In situ immobilization: a major trend, *Symposium Innovative Waste Management Technologies*, Division of Environmental Chemistry, American Chemical Scoiety, Vol. 29, No 1, pp. 135-137, 1989.
- 22- Davidovits J., Waste Solidification and Disposal Method, US Patent 4,859,367, (1989) and EP Patent 0338.060, 1991.
- 23- Davidovits J. and Comrie D.C., Archaeological Long-Term Durability of Hazardous Waste Disposal, Preliminary Results with Geopolymer Technologies, *Symposium on Innovative Solutions to Waste Management Problems*, Div. Env. Chemistry, American Chemical Society, Vol. 28, pp. 237-240, 1988.
- 24- Comrie D.C. and Davidovits J., Waste containment technology for management of uranium mill tailings, Paper, 117th Annual Meeting of the Society of Mining Engineers, USA, Jan. 25, Phoenix, AZ, 1988.
- 25- Davidovits J., Comrie D.C., Paterson J.H. and Ritcey D.J., Geopolymeric concretes for environmental application, *Concrete International*, vol. 12, No7, pp. 30-40, 1990.
- 26- Comrie D.C., New Hope for Toxic Waste, The World & I, Washington Times, Vol 3, No 8, pp 178-177, 1988.
- 27- CANMET Canada 1988, DSS Contract # 234406-9195/01SQ.
- 28- Davidovits J., Carbon-Dioxide Greenhouse-Warming: What Future for Portland Cement, Proceedings, Emerging Technologies Symposium on Cement and Concrees in the Global Environment, 21p, Portland Cement Association, Chicago, Illinois, March 1993.
- 29- Davidovits J., Geopolymer Cements to Minimize Carbon-Dioxide Greenhouse-Warming, *Ceramic Transactions*, Vol.37, Cement-Based Materials, 165-182, The American Ceramic Society, 1993.
- 30- Davidovits J. and Roy D.M., Reduced CO2 Emission Trough New Geopolymeric/Portland Cements, *Technical Paper*, Geopolymer Institute, 1991.
- Mehta P.K., Studies on Blended Portland Cements Containing Santorin Earth, Cem. Concr. Res. 11, 507-518, 1981.
- 32- Davis R.E., Kelly J.W., Troxell G.E. and Davis H.E., Properties of Mortars and Concretes Containing Portland-Pozzolan Cements, *Proc. J. Amer. Conc. Inst.* 32, 80-114, 1935.
- 33- Mindess S. and Young J.F., Concrete, Prentice Hall, New Jersey, 140-147, 1981.
- 34- Roy D.M., Mechanisms of Cement Paste Degradation Due to Chemical and Physical Factors, *Proc. 8th Intl. Cong. Chem. Cement*, Brazil, V.I, 362-380, 1986; see also Roy D.M., Chemical Features of Alkali-Silica Reaction Mitigation by Mineral Admixtures, in *Research on the Manufacture and Use of Cements*, eds., Frohnsdorf, G., 193-196, Proc. Eng. Found. Conf. Henniker, Eng. Foundation, N.Y., 1986.
- 35- Sersale R. and Frigione G., Portland-Zeolite-Cement for Minimising Alkali-Aggregate-Expansion, Cem. Concr. Res. 17, 404-410, 1987.
- Haekkinen T., Properties of Alkali-Activated Slag Concrete, *Techn. Res. Centr. Finl. Res. Notes*, N° 540, 62 pp., 1986.
- 37- Metso J., The Alkali Reaction of Alkali-Activated Finnish Blast Furnace Slag, Silic. Ind. 47 (4-5), 123-127, 1982.

page -19-

- 38- Talling B. and Brandstetr J., Present State and Future of Alkali-Activated Slag Concretes, *3rd Intern. Conf. Fly Ash, Silica Fume, Slag and Natural Pozzolans in Concrete*, Trondheim Norway, Vol.2, 1519-1545, 1989.
- Gabelica Z., Davidovits J., Jakobsen H.J., Geopolymerisation of Polysialates, *Geopolymer* "88, Vol. 1, paper nr 8, p. 6., 1988.
- 40- Davidovits, J., Method for Obtaining a Geopolymer Binder allowing to Stabilize, Solidify and Consolidate Toxic or Waste Materials, *Intern. Patent Appl.*, PCT/FR91/00689 WO 92/04298, 1992.
- 41- Lippmaa, E., Mägi, M. and Tamak, M., A High-Resolution 29 Si NMR Study of the Hydration of Tricalcium Silicate, *Cem. Concr. Res.* 12, 597-602, 1982.
- 42- Young, J.F., Investigations of Calcium Silicate Hydrate Structure Using Silicon-29 Nuclear Magnetic Resonance Spectroscopy, J. Amer. Ceram. Soc. 71, C118-C120, 1988.
- 43- Hjorth, J., Skibsted, J. and Jakobsen, H.H., 29Si MAS NMR Studies of Portland Cement Components and Effects of Microsilica on the Hydration Reaction, *Cem. Concr. Res.* 18, 789-798, 1988.
- 44-Rodger, S.A., Groves, G.W., Clayden, N.J. and Dobson, C.M., Hydration of Tricalcium Silicate Followed by 29Si NMR with Cross-Polarization, *J. Amer. Ceram. Soc.* 71, 91-96, 1988.
- 45 Skibsted, J., High-Speed 29Si and 27Al MAS NMR Studies of Portland and High Alumina Cements. Effect of Microsilica on Hydration Reactions and Products, *Geopolymer* '88, University of Technology Compiègne, France, Vol. 2, 179-196, 1989.
- 46- Richardson I.G., Brough A.R., Brydson R., Groves G.W. and Dobson C.M., Location of Aluminium In Substitued C-S-H Gels as Determined by 29Si and 27Al NMR and EELS, *J. Am. Ceram. Soc.*, 76 [9], 2285-88, 1993.
- 47- Gartner E.M. and Myers D.F., New Cements and Novel Cement Matrices, *Ceramic Transactions Vol. 16*, Avances in Cementitious Materials, S. Mindess ed., American Ceramic Society, pp. 621-642, 1991.